


## **Sample Pages from**

## Starting with Prefixes and Suffixes



The following sample pages are included in this download:

- Table of Contents
- Sample lesson


For correlations to Common Core and State Standards, please visit <a href="http://www.teachercreatedmaterials.com/correlations">http://www.teachercreatedmaterials.com/correlations</a>.



# Starting With Prefixes and

Timothy Rasinski Nancy Padak Rick M. Newton Evangeline Newton





Grades

# **Table of Contents**

## Management

| Why Roots? Vocabulary Research and Practice              |
|--|
| What Is a Root?  |
| What Do Prefixes and Suffixes Do?                        |
| What Is Assimilation?                                    |
| Why Teach with a Roots Approach?                         |
| What Does Research Say About Using a Roots Approach?     |
| Differentiating Instruction                              |
| Supporting English Language Learners11                   |
| Supporting Struggling Readers11                          |
| Supporting Above-Level Readers11                         |
| Supporting Students with Special Needs                   |
| How to Use This Book                                     |
| Instructional Planning13                                 |
| About Unit I   |
| About Unit II14  |
| About Unit III   |
| About Unit IV  |
| About Unit V   |
| Lesson Overview16  |
| Tips for Implementation                                  |
| Correlation to Standards                                 |
| About the Authors  |
| Lessons  |
| Unit I: Getting Started—Compounds                        |
| Lesson 1: Two-Syllable Compound Words                    |
| Lesson 2: Three-Syllable Compound Words                  |
| Unit II: Negative Prefixes                               |
| Lesson 3: Negative Prefix $un$                           |
| Lesson 4: Negative Prefix $in$ - $\dots$ 42              |
| Lesson 5: Negative Prefixes $im$ - and $il$ - $\dots$ 48 |
| Lesson 6: Negative Prefix $dis$                          |
| Unit II Review: Magic Square                             |

## Unit III: Directional Prefixes

| L       | esson 7: Prefix <i>re</i>                  |
|---------|--|
| L       | esson 8: Prefix <i>pre</i> 67              |
| L       | esson 9: Prefix <i>ex</i>                  |
| L       | esson 10: Prefix $sub$                     |
| L       | esson 11: Prefix $de$                      |
| L       | esson 12: Prefixes $co$ - and $con$        |
| U       | nit III Review: Crossword Puzzle98         |
| Unit IV | : Numerical Prefixes                       |
| L       | esson 13: Prefixes $uni$ - and $unit$      |
| L       | esson 14: Prefix $bi$                      |
| L       | esson 15: Prefix <i>tri-</i>               |
| L       | esson 16: Prefixes $quart$ - and $quadr$   |
| L       | esson 17: Prefix <i>multi-</i>             |
| U       | nit IV Review: Scrambles132                |
| Unit V  | Suffixes                                   |
| L       | esson 18: Suffix - <i>less</i>             |
| L       | esson 19: Suffix - <i>ful</i>              |
| L       | esson 20: Suffix - <i>er</i>               |
| L       | esson 21: Suffix - <i>est</i>              |
| L       | esson 22: Suffix - <i>ly</i>               |
| U       | nit V Review: Word Sort                    |
| Appen   | dix A: References Cited                    |
| Appen   | dix B: Extend and Explore                  |
| Appen   | dix C: Reproducibles                       |
| Appen   | dix D: Contents of the Digital Resource CD |


# Why Teach with a Roots Approach?

Teaching with a roots approach is efficient. Over 60 percent of the words students encounter in their reading have recognizable word parts (Nagy et al. 1989). Moreover, content-area vocabulary is largely of Greek and Latin origin (Harmon, Hedrick, and Wood 2005). Many words from Greek and Latin roots meet the criteria for "tier two" words and are appropriate for instruction (Beck, McKeown, and Kucan 2002).

Root study also promotes independent word learning (Carlisle 2010). In addition, students learn to make connections among words that are semantically related (Nagy and Scott 2000). Research suggests that the brain is a pattern detector (Cunningham 2004). Latin and Greek word roots follow linguistic patterns that can help students with the meaning, sound, and spelling of English words. Indeed, Latin and Greek roots have consistent orthographic (spelling) patterns (Rasinski and Padak 2008; Bear et al. 2011).

Young readers' word instruction is often characterized by a study of word patterns called rimes. A Latin-Greek roots approach is the next logical and developmental step in word learning (Bear et al. 2011). Many English language learners speak first languages semantically related to Latin (e.g., Spanish, which is a "Romance" [Latin-derived] language). Enhancing this natural linguistic connection can accelerate these students' vocabulary growth (Blachowicz et al. 2006).

Many states are beginning to include a study of derivations in their elementary and middle school literacy standards. Indeed, the new Common Core State Standards (National Governors Association Center for Best Practices and Council of Chief State School Officers 2011) focus extensively on root-specific standards in the "Reading: Foundational Skills" and "Language" sections. According to these standards, attention to roots should begin in kindergarten. (For more information, see http://www.corestandards.org/.)



Unit V: Suffixes Lesson 22

# Suffix -ly

Standards: Uses a variety of sentence structures to expand and embed ideas (McREL 2.3)
Uses conventions of spelling in written compositions (McREL 3.7)
Uses phonetic and structural analysis techniques, syntactic structure, and semantic context to decode unknown words (McREL 5.4)

#### **Materials**

- Divide and Conquer: Suffix -ly (page 162)
- Combine and Create: Suffix -ly (page 163)
- Read and Reason: Suffix -ly (pages 164–165)

## **Teaching Tips**

- The suffix -ly means "in a \_\_\_\_\_ way."
- A *suffix* is a word part that comes at the end of a word and changes its meaning (e.g., turtles move *slowly*, or "in a slow way," while rabbits move *quickly*, or "in a quick way").
- Before students Divide and Conquer, they will learn that in two situations, adding the suffix -ly to a word changes its spelling: (1) When the suffix -ly is added to a word with more than one syllable that ends in "y," the "y" changes to "i" (e.g., happy becomes happily); (2) When the suffix -ly is added to a word ending in "le," the final "e" is dropped (e.g., gentle becomes gently).

### **Guided Practice · · · · · · · ·**

## **Activate Background Knowledge**

- 1. Begin by asking students to turn and talk with partners in their "indoor" or "whisper" voices. Ask students to describe how they talked. In what way did they use their voices? Accept responses, calling attention to those that refer to talking softly or quietly.
- 2. Write the words *softly* and *quietly* on the board. Next, ask students to talk to each other in "playground" or "outside" voices. Ask them to describe how they spoke to each other. Accept responses, calling attention to those that refer to talking *loudly* or *noisily*.
- 3. Write the words *loudly* and *noisily* on the board. Ask students what the words *softly*, *quietly*, *loudly*, and *noisily* have in common. Accept students' responses, calling attention to those that identify the *-ly* suffix and the idea of doing something "in a particular way."
- **4.** Tell students that -ly is a suffix that means "in a \_\_\_\_\_ way." For example, speaking softly means "to speak in a soft way"; speaking loudly means "to speak in a loud way."
- **5.** Ask students to generate other words with the *-ly* suffix that they may know. If students need help, use the following sentences as prompts:
  - When the toddler dropped his ice cream cone on the ground, he cried \_\_\_\_\_\_\_\_. (sadly)

Unit V: Suffixes Lesson 22

# Suffix -ly (cont.)

- When I got a new puppy for my birthday, I jumped up and down \_\_\_\_\_\_.
   (happily)
- The turtle crawled along the sand \_\_\_\_\_\_. (slowly)

### **Divide and Conquer**

- **6.** Before beginning this Divide and Conquer, review the following spelling tips with students:
  - When -ly is added to a word that has more than one syllable and ends in "y," the "y" changes to "i" (e.g., happy becomes happily).
  - When -ly is added to a word ending in -le, the final "e" is dropped (e.g., gentle becomes gently).
- 7. Distribute the *Divide and Conquer: Suffix*-ly activity sheet (page 162) to students.
  Students will work with words that have intact, familiar bases. As students Divide and Conquer, encourage them to explain how the words represent the idea of doing an action in a particular way. As students work with the -ly words, ask them to give examples of actions that the words can be used to describe (e.g., What is something you may do sadly?). Pairing the words with the actions they may describe will help students learn the meaning of the -ly suffix.

#### **Combine and Create**

8. Distribute the *Combine and Create: Suffix*-ly activity sheet (page 163) to students.
Students rewrite sentences using words with the -ly suffix. After students complete their sentences, allow time for them to share. Talking about new words with peers is an effective strategy for helping students learn new vocabulary.

#### Read and Reason

9. Distribute the *Read and Reason: Suffix -ly* activity sheet (pages 164–165) to students. Have students read one or both passages and answer the comprehension questions on a separate sheet of paper. If the passages are too difficult for independent reading, ask students to read in pairs or follow along as you read aloud. If they read, ask them to circle the *-ly* words they encounter. If you read, tell them to raise their hands when they hear a word with the *-ly* suffix. After you have finished reading, discuss the passage. Return to each of the *-ly* words and ask student volunteers to explain their meaning.

#### **Extend and Explore**

Choose from among the activities located in Appendix B to give students extra practice with the suffix -ly.

Unit V: Suffixes Lesson 22

# Suffix -ly (cont.)

## **Answer Key**

#### Divide and Conquer: Suffix -ly (page 162)

Students' answers for the "definition" section may vary; accept a range of answers.

- 1. wisely: in a \_\_\_\_ way; wise; in a wise way
- 2. sadly: in a \_\_\_\_ way; sad; in a sad way
- **3.** happily: in a \_\_\_\_ way; happy; in a happy way
- **4.** slowly: in a \_\_\_\_ way; slow; in a slow way
- **5.** quickly: in a \_\_\_\_ way; quick; in a quick way
- **6.** lazily: in a \_\_\_\_ way; lazy; in a lazy way

#### Combine and Create: Suffix -ly (page 163)

- 1. quickly; Jairo ran the race quickly. OR Jairo quickly ran the race.
- **2.** carefully; Omar carried the hot soup carefully. OR Omar carefully carried the hot soup.
- **3.** lazily; The cat rested on the couch lazily. OR The cat lazily rested on the couch.
- **4.** quietly; During silent reading, we read quietly. OR During silent reading, we quietly read.

## Read and Reason: Suffix -ly (pages 164–165)

**Passage A:** inquisitively, excitedly, gingerly, anxiously, quickly, briskly

Students' answers will vary.

Passage B: carefully, highly, Finally, quickly, orally, silently, definitely

Students' answers will vary.

#### **Word Sort (page 166)**

2 syllables: biggest, careless, gently, hateful, hopeless, hottest, joyless, loudest, loudly, oldest, painful, sadly, slowly, smaller, thinner, wireless, wiser, youthful

**3 syllables:** angrier, beautiful, colorful, happily, juicier, prettiest, sugarless

Could describe the way an action is done: gently, happily, loudly, sadly, slowly

Could not describe the way an action is done: angrier, beautiful, biggest, careless, colorful, hateful, hopeless, hottest, joyless, juicier, loudest, oldest, painful, prettiest, smaller, sugarless, thinner, wireless, wiser, youthful

Spelling change to add suffix: angrier, beautiful, biggest, gently, happily, hottest, juicier, prettiest, thinner, wiser

No spelling change to add suffix: careless, colorful, hateful, hopeless, joyless, loudest, loudly, oldest, painful, sadly, slowly, smaller, sugarless, wireless, youthful

Lesson 22 Suffix -ly

| Name: | Date: |  |
|-------|-------|--|
|       |       |  |

## **Divide and Conquer:**

# Suffix -ly

**Directions:** Break apart each word. Write the suffix and its meaning, the base word, and a simple definition for each word. An example has been done for you.

| word      | suffix means             | base word | definition    |
|-----------|--------------------------|-----------|---------------|
| 1 wisely  | <i>-ly</i> = in a<br>way | wise      | in a wise way |
| 2 sadly   |                          |           |               |
| 3 happily |                          |           |               |
| 4 slowly  |                          |           |               |
| • quickly |                          |           |               |
| 6 lazily  |                          |           |               |

Lesson 22 Suffix -ly

| Name: | Date:                      |  |
|-------|----------------------------|--|
|       | <b>Combine and Create:</b> |  |
|       | Suffix -ly                 |  |

**Directions:** Read each sentence. Make a new word out of the words in bold using the -ly suffix. Then, use the new word in a sentence.

| _                            |   |
|------------------------------|---|
| $\left\langle \right\rangle$ | Example:  |
| >                            | When my brother wrecked my bike, I jumped up and down in an angry way   |
| {                            | Word: angrily   |
| 2                            | Sentence: When my brother wrecked my bike, I angrily jumped up and down |
|                              | 1 Jairo ran the race in a quick way.                                    |
|                              | Word:   |
|                              | Sentence:   |
|                              | 2 Omar carried the hot soup in a careful way.                           |
|                              | Word:   |
|                              | Sentence:   |
|                              | 3 The cat rested on the couch in a lazy way.                            |
|                              | Word:   |
|                              | Sentence:   |
|                              | During silent reading, we read in a quiet way.                          |
|                              | Word:   |
|                              |   |

Sentence:

Lesson 22 Suffix -/y

| Name: | Date: |  |
|-------|-------|--|
|       |       |  |

#### **Read and Reason:**

## Suffix -ly

**Directions:** Read the passage. Circle the words with the suffix -ly. Then, answer the question.

#### Passage A

### **Good Advice**

"Where are you going, Tommy?" Mom asked inquisitively.

"Joe and I are going to the movies!" I answered excitedly.

"What movie are you going to see?" Dad asked as he gingerly rubbed his chin.

"The Monster That Ate New York City," I replied anxiously. "I think it's a scary one."

"Well just be sure to close your eyes quickly whenever the loud music comes on," chimed Mom as I briskly walked out the door.



Why do you think the young person going to the movies anxiously replied to his father's question?

Lesson 22 Suffix -/y

| Name: | Date: |
|-------|-------|
|       |       |

#### **Read and Reason:**

## Suffix -ly (cont.)

**Directions:** Read the passage. Circle the words with the suffix -ly. Then, answer the question.

Passage B

## **How to Enjoy Reading**

Although most people know how to read, not everyone likes to read. But reading can be a pleasurable experience.

First, you need to carefully choose a book or other material to read. A fabulous place to find good books is your public library. If you have difficulty finding a good book, ask a librarian. Librarians are highly trained to help people match books with their interests. They can even find a book for you that is audio-recorded. That way, you can listen to the words while reading them, too.



Once you have your book, find a comfortable place. This can be an easy chair at home or a lawn chair in your yard. Some people like to read in bed. Others like to read on a beach towel. Just be sure to find a place that is comfortable for you. Be sure that your reading place is well lit. You need your eyes to read and your eyes need light. But too much light can make reading difficult. Most people prefer a place to read that is not too noisy. Too much noise can distract you from what you are reading. Finally, many readers like having a glass of water close by. Snacks add to the reading experience, too.

Now you are ready to start reading. Try not to read too quickly. You should read at a pace that you find comfortable. Feel free to read orally or silently to yourself—it really doesn't matter. Reading should be a fun experience. These tips will definitely help make reading enjoyable!

What else could you do to make reading more enjoyable?